



## **Description & features**

- Clear & informative graphic display
- Highest grade HEPA and carbon technology
- Automatic electronic flow control maintains a constant extraction rate even as the filter blocks
- Adjustable airflow

### **Filters**



Main Filter Code 113505C

Description

**HEPA/Chemical** 



Pre-Filter Code

111085

Description

F6 Labyrinth

### **Specification**

Voltage	120v	230v
Volume Part Number	0LX3002	0LX3003
Wattage	1.2kW	
Frequency	50Hz / 60Hz	
Cabinet Height	885mm	
Cabinet Width	455mm	
Cabinet Depth	517mm	
Cabinet Weight	50kg	
Airflow	330m3/h	
Sound Level	<60dBa	

**Machine** supplied with

• 1 x Main Filter • 1 x Pre-filter • 1 x Connection Kit • 1 x Power Cable • 1 x Manual

## **Options**

Moderate, multi-use fume extraction unit.

#### **Main filter**

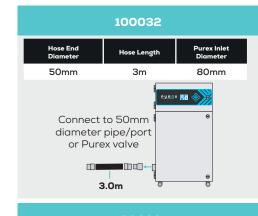
Code	Description		
113508	Chemical	113668	HEPA / Twin Chemical
113505P	Chemical	113512	HEPA / Chemical (Cleanroom)
113809	HEPA	113669	HEPA / Chemical (Cleanroom)
113662	CSA Chemical	113505H	HEPA (Hydrophobic)
113579	HEPA / Twin Chemical	113513	Solvent Lock
	113531	Pleated Bag	


**Pre-filter** 


111095 F8 / F9 Labyrinth

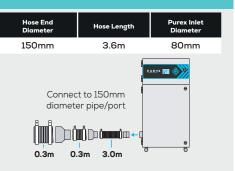
# Connection kits

If you do not see a connection kit that fits your machine or pipework, please contact Purex or your representative









Interfacing

Interfacing can remotely start the Purex machine when the connected machine starts.

Interfacing can also warn the connected machine when the Purex machine is in alarm.

Your Machine 10011010

Extractor

Take a look through our Interfacing Guide to see our extensive range of options

