IFUME 400i



The Future of Fume Extraction

Laser **Engraving**



FEATURES

- Full colour touch screen display
- Highest grade HEPA and carbon technology
- Automatic electronic flow control maintains a constant extraction rate even as the filter blocks
- Gas and particle sensors to warn the operator
- Operate worldwide with no loss of performance

SPECIFICATIONS

Voltage	90v - 254v
Part Number	1704012
Wattage	1.1kW
Frequency	50Hz / 60Hz
Cabinet Height	1070mm
Cabinet Width	528mm
Cabinet Depth	465mm
Cabinet Weight	60Kg
Sound Level	<60dBa
Airflow	400m3/h

INCLUDED AS STANDARD...

FILTERS



Main Filter Code 113579

Description HEPA/Twin Chemical



Pre-filter Code 111097

Description F8/F9 Labyrinth

Find out more:



www.purex.co.uk



purex@purex.co.uk



+44 (0)1405 746030

CONNECTION KIT

Connection kit is included see overleaf for options

OPTIONS

Main Filter

Code: Description: 113505H HEPA/Chemical (Hydrophobic) 113505 HEPA/Chemical 113668 HEPA/Twin Chemical 113512 HEPA/Chemical (Cleanroom) 113669 HEPA/Chemical (Cleanroom) 113508 Chemical 113809 **HEPA**

Main Filter

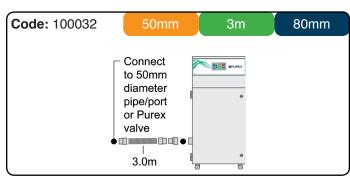
Code: 113662 113505P 113531 **Description:**Chemical Special
Chemical Special
Pleated Bag

Purex Inlet

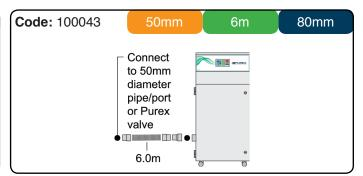
Diameter

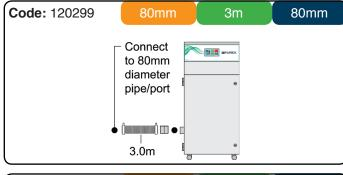
Connection Kits

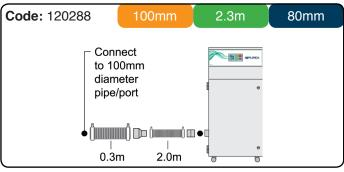
113513

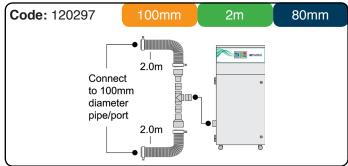


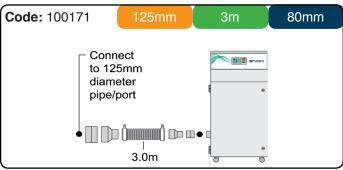
Solvent Lock











If you do not see a connection kit that fits your machine or pipework, please contact Purex or your representative

Interfacing



Interfacing can remotely start the Purex machine when the connected machine starts.

Interfacing can also warn the connected machine when the Purex machine is in alarm.

Take a look through our Interfacing Guide to see our extensive range of options



Purex International Limited QWP House, Island Drive Capitol Park, Thorne Doncaster, UK DN8 5UE