

The Future of Fume Extraction



FEATURES

- Clear & informative graphic display
- Highest grade HEPA and carbon technology
- · Automatic electronic flow control maintains a constant extraction rate even as the filter blocks
- Gas and particle sensors to warn the operator
- Adjustable airflow

SPECIFICATIONS

Voltage	120v	230v
Volume Part Number	0LX4013D	0LX4010D
Vacuum Part Number	080411ID	080410ID
Wattage	1.2kW	1.2kW
Frequency	50Hz / 60Hz	50Hz / 60Hz
Cabinet Height	1070mm	1070mm
Cabinet Width	465mm	465mm
Cabinet Depth	528mm	528mm
Cabinet Weight	60kg	60kg
Sound Level	<60dBa	<60dBa
Airflow	400m3/h	400m3/h

INCLUDED AS STANDARD...

FILTERS



Main Filter Code 113505

Description HEPA/Chemical



Pre-filter Code 111057

Description F6 Labyrinth

Find out more:



www.purex.co.uk



purex@purex.co.uk



+44 (0)1405 746030

CONNECTION KIT

Connection kit is included see overleaf for options

OPTIONS

Main FilterCode:Description:113505HHEPA/Chemical (Hydrophobic)113579HEPA/Twin Chemical113668HEPA/Twin Chemical113512HEPA/Chemical (Cleanroom)113669HEPA/Chemical (Cleanroom)113508Chemical

Main FilterCode:Description:113662Chemical Special113505PChemical Special113531Pleated Bag113504HEPA/Chemical Special

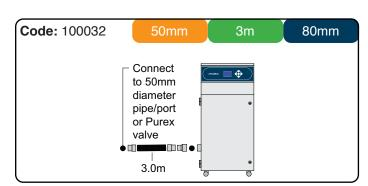
Pre-filter

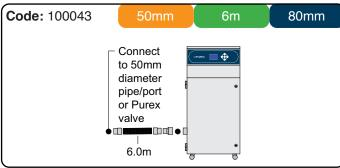
Code: Description: 111097 F8/F9 Labyrinth

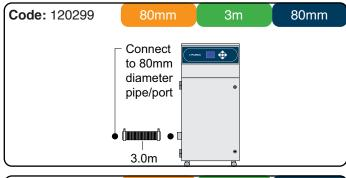
113513 Solvent Lock

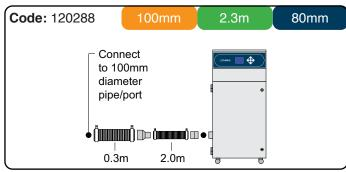
HEPA

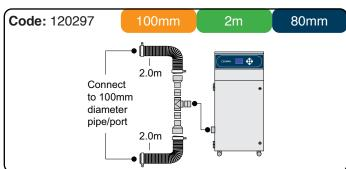


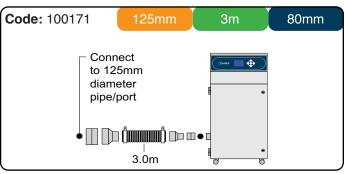












If you do not see a connection kit that fits your machine or pipework, please contact Purex or your representative

Interfacing

113809

Connection Kits

Your Machine 10011010 | Extractor

Interfacing can remotely start the Purex machine when the connected machine starts.

Interfacing can also warn the connected machine when the Purex machine is in alarm.

Take a look through our Interfacing Guide to see our extensive range of options



Purex International Limited QWP House, Island Drive Capitol Park, Thorne Doncaster, UK DN8 5UE