

The Future of Fume Extraction



FEATURES

- Clear & informative graphic display
- Highest grade HEPA and carbon technology
- · Automatic electronic flow control maintains a constant extraction rate even as the filter blocks
- Gas and particle sensors to warn the operator
- Adjustable airflow

SPECIFICATIONS

Voltage	120v	230v
Volume Part Number	080500D	080501D
Vacuum Part Number	080506D	080504D
Wattage	2.4kW	2.4kW
Frequency	50Hz / 60Hz	50Hz / 60Hz
Cabinet Height	1155mm	1155mm
Cabinet Width	571mm	571mm
Cabinet Depth	675mm	675mm
Cabinet Weight	95kg	95kg
Sound Level	60dBa	60dBa
Airflow	800m3/h	800m3/h

INCLUDED AS STANDARD...

FILTERS



Main Filter Code 113650

Description HEPA



Main Filter Code 113651

Description Chemical



Pre-filter Code 111101

Description F8/F9 Labyrinth

Find out more:



www.purex.co.uk



purex@purex.co.uk



+44 (0)1405 746030

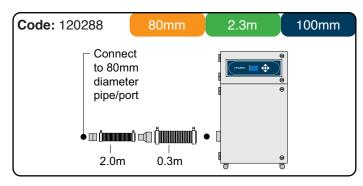
Connection kits are available see overleaf for options

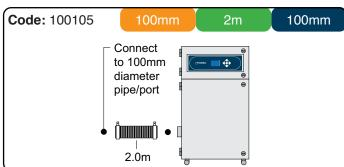
OPTIONS

Main Filter

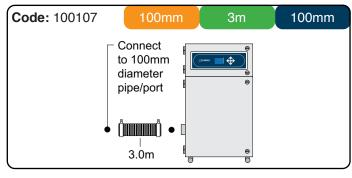
Code:	Description:	
113660	HEPA/Twin Chemical	
113658	HEPA/Chemical (Cleanroom)	
113667	Solvent Lock	
113652	HEPA/Chemical	

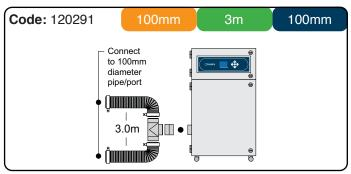
Connection Kits

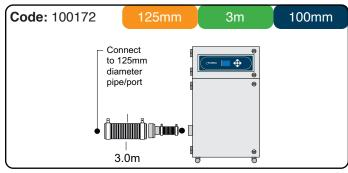


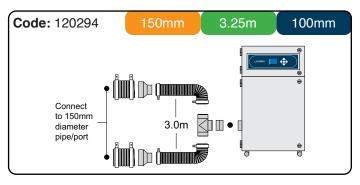


Purex Inlet









If you do not see a connection kit that fits your machine or pipework, please contact Purex or your representative

Interfacing



Interfacing can remotely start the Purex machine when the connected machine starts.

Interfacing can also warn the connected machine when the Purex machine is in alarm.

Take a look through our Interfacing Guide to see our extensive range of options



Purex International Limited QWP House, Island Drive Capitol Park, Thorne Doncaster, UK DN8 5UE